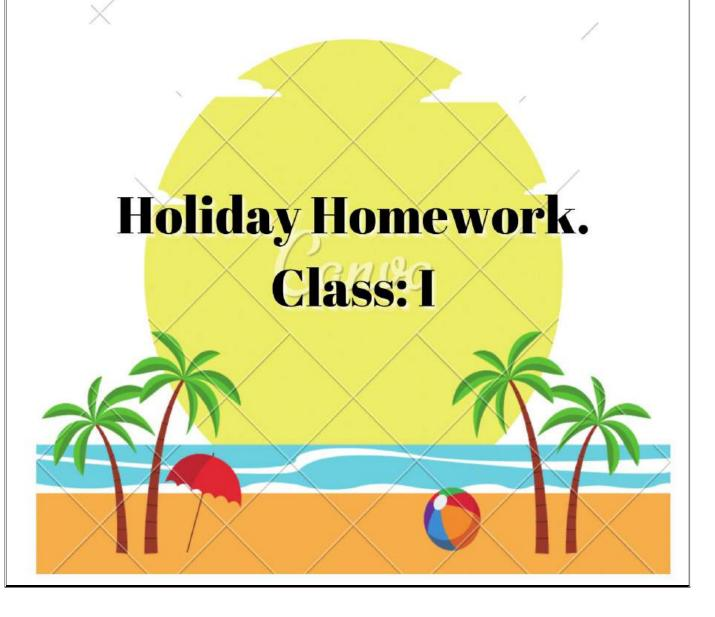
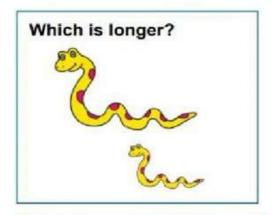
## D.A.V. ANAND SWAMI PUBLIC SCHOOL, WEP, HEHAL. Session: 2025-26


## Happy Summer Holidays!

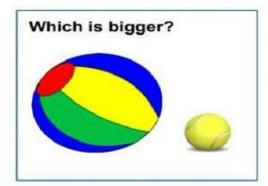


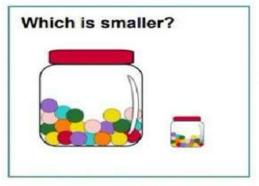
### **MATHS**

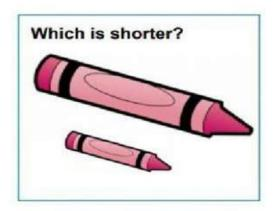
### Choose the correct answer




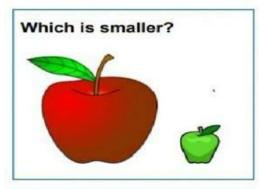





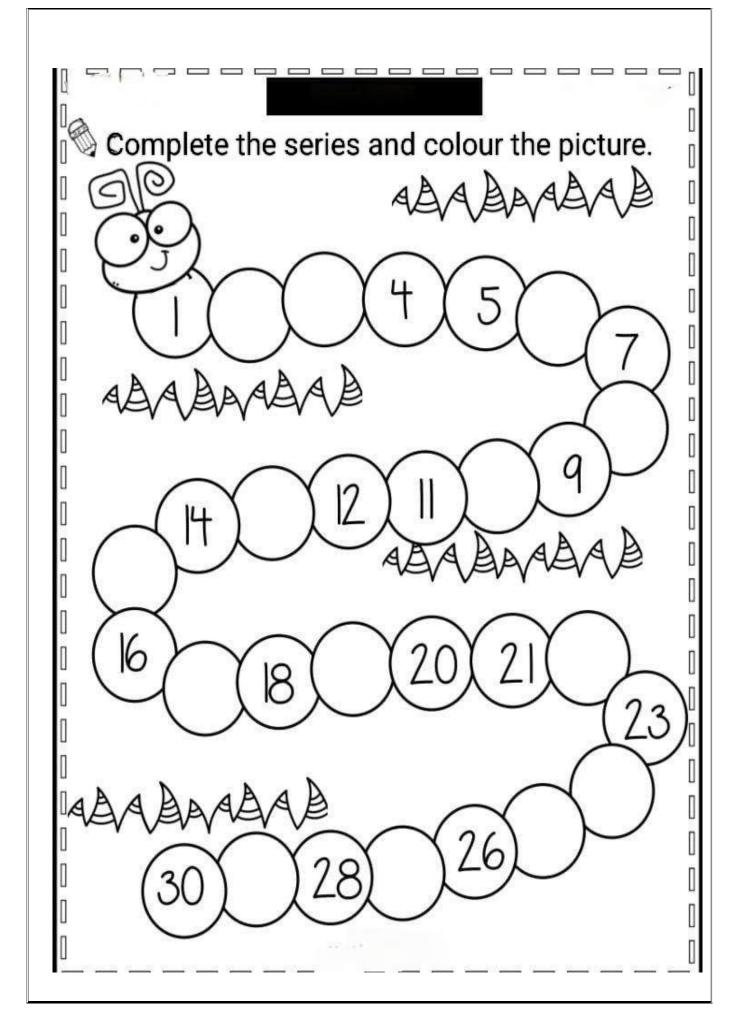













### **ENGLISH**

Name:	Da	te:
Fill in the b	olanks with <b>This</b> or <b>T</b>	hat.
I	is a cat.	→ <b>3</b>
2	is a dog.	→ 550
3	is an apple.	→ 🖰
4	is a bag.	→ A
5	is a rocket.	<b>→</b> Ø
6	is a duck.	→ (E)
7	is a kite.	→ Verrer
8	is a hat.	<b>→</b>
9	is a boy.	
10	is a house.	→ <u></u>
	www.worksheetdia	ital com

	-	Date:
	dle Vowel So	
h	b g	s n
I   g	n t	b s
cr	d g	c t
\$		
p n	p n	mg

### HINDI

A to Z WOLST	i	31	ा की मात्रा के शब
Name:		Class:	
चित्रों को Example	देखे और आ की मात्रा	से शुरू होने वाले २	ाब्द लिखे।
जाला			
		•	1
	8		**









### WORKSHEET ROLL NO. - ...... NAME - ...... CLASS - ...... DATE - ... / ..../ ....... SUBJECT - ..... TOPIC - ..... चित्रों का मिलान, नाम से किजिए – तिकया सियार चिड़िया डलिया सितार टिकट नारियल गिरगिट हिरन हिमालय चित्रों के नाम वर्ग पहेली में खोज कर गोला किजिए -कि मि या गि कि ता पि ला खा न चि स मा स अक्षरों को मिलाकर नए शब्द बनाइए – बिल ल दि बि क ख Remark: \_ Teacher's Sign \_\_\_

### **EVS**

Name:

Comp	data	the	con	toni	rac.
COURT	MELE	CHIC	3/21/1	OC 110	

I have \_\_\_\_\_ eyes.







I have \_\_\_\_\_\_ legs.

I have nose.







I have \_\_\_\_\_ears.

I have \_\_\_\_\_ arms.





I have \_\_\_\_\_\_ tongue.

I have head.

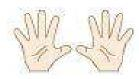




I have \_\_\_\_\_ toes.

I have mouth.





I have \_\_\_\_ fingers.

Name: \_\_\_\_\_\_ Date: \_\_\_\_\_

# CLEANLINESS

Color the object we need for doing the action.

Cleanliness is keeping yourself and your surroundings clean and organized.

There are many ways to be clean.

Washing my hair









Taking a bath









Brushing my teeth







Cleaning my ears

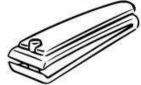







Trimming my fingernails and toenails








### **SCRAPBOOK ACTIVITIES**

### 1. ENGLISH ACTIVITY:

Find out 'ee' and 'll' sound words (as many as you can find ) from English newspaper and paste it .

### 2. MATHS ACTIVITY:



Use A4 size colour papers and sketch pens, scissors and glue.

### 3. HINDI ACTIVITY:

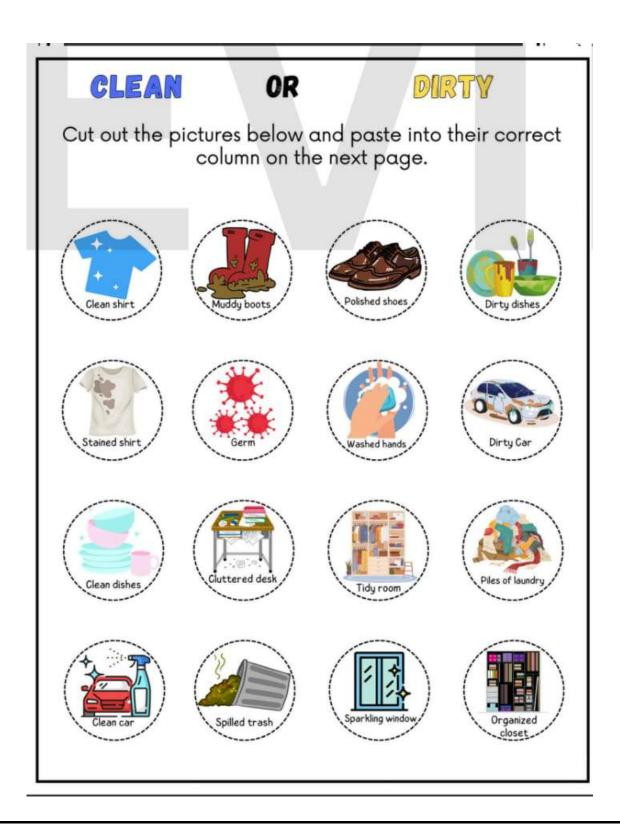
Use A4 size colour papers, sketch pens, scissors and glue.

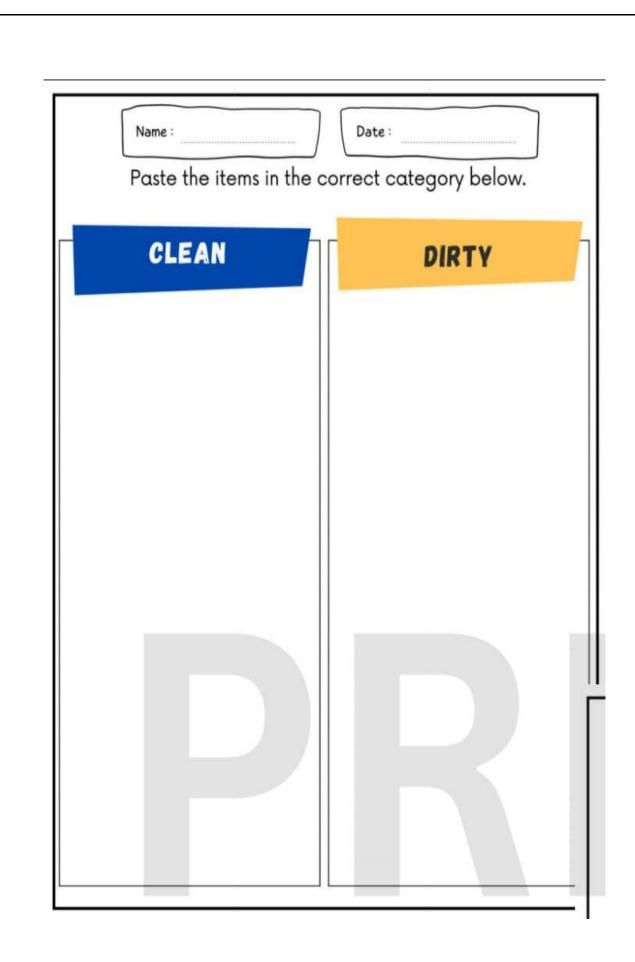


(इन शब्दों के अतिरिक्त आप कोई भी इ मात्रा के शब्द लिख सकते हैं।)

### **EVS ACTIVITY:**

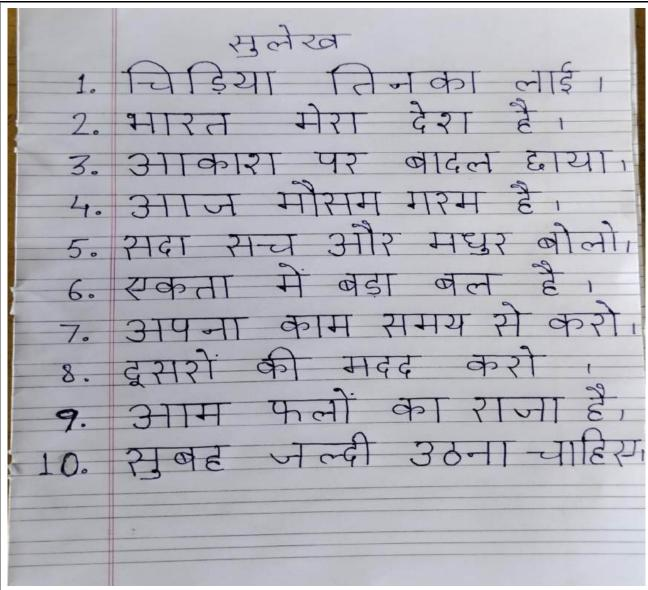
Take coloured prints of the sheets (only EVS) and do as instructed in scrapbook.





### HANDWRITING

	For handrwiting practice
1	esita is on the bed.
	Tommy is under the bed.
	Mala is in the room.
	The cake is on the table.
5	The sun rises in the east.
6	Joday is a sunny day.
7	The jeep has four wheels.
8	Neha goes near the lake.
9	Healthy food is good for our body.
10	Ne ha peeps from the jeep.
-	



NOTE: For handwriting, each line of the given content is to be done each day (10 lines for 10 days) both in Hindi and in English handwriting copy.

### **KINDLY NOTE:**

- 1. ALL THE ACTIVITIES SHOULD BE DONE IN ONE SCRAPBOOK.
- 2. TAKE PRINT OUT OF ALL THE HOLIDAY HOMEWORKS AND STAPLE THEM PROPERLY. IT SHOULD CONTAIN STUDENT'S NAME, CLASS, SECTION AND ROLL NO.